

Parish & School Snapshots

Introduction & Creation

The following parish and school snapshots have been created for use by you and your parish leadership as you discuss and discern potential recommendations for adjustments to the draft parish families. The purpose of their creation is to provide your team with some basic, day-to-day information about the parishes and missions in this draft of your parish family, to better guide your discussion around hopes, concerns, and potential improvements.

The information in these snapshots were pulled from a variety of parish-and-school-reported sources, including:

- Parish Annual Reports and Parish Financial Reports
- Annual Mass Census
- The Archdiocese of Seattle Parish Directory
- Office of Catholic School Reports
- Direct Submissions from Parish Teams

Additionally, to assist with correcting any inaccurate information, outreach was made to each parish and mission providing them the information that would be included in these snapshots for review and updating. We want to thank everyone who reached out to provide updates to the information that they found was incorrect, and we have integrated the updates provided. Please note, for those parishes and missions from which we do not have 2021-2022 FY PARs from, the sacramental and household data that you will see is from the most recent year we do have. All financial information was pulled from 2021-2022 FY financial reports, and Mass Counts were pulled from the 2023 May Mass Census unless otherwise noted.

How to Use the Snapshots

As the pastoral leaders of your parishes, missions, and schools, we suggest you take some time to familiarize yourself with the information in these snapshots. Additionally, we have provided the Partners in the Gospel FAQ for you to review as well. Our goal is to provide you with the information needed to have informed, prayerful discussions about your draft parish families, so we recommend familiarizing yourself with these materials before sharing them with your staff. Before the September public listening period, we will provide another version of these snapshots that is aimed at a lay audience, less familiar with the financial and administrative side of parish life.


If you have any questions about these snapshots or their use, please feel free to email us at <u>partners@seattlearch.org</u>.

St. Catherine, Seattle

814 NE 85th St. Seattle, WA 98115-3032 http://www.stcatherineparish.net/ Established 1929

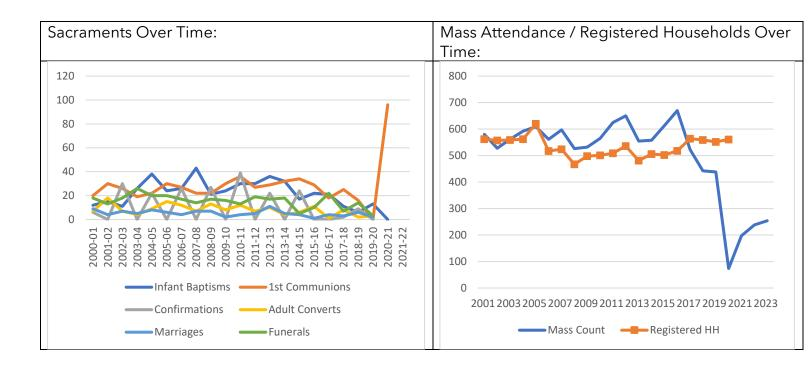
<u>Weekend Masses:</u> Mass Saturday: 5:00 p.m. Sunday: 9:30 a.m. Wednesday: 9:00 a.m. Friday: 9:00 a.m. <u>Confession:</u> Reconciliation Saturday: 3:30 - 4:30 p.m.

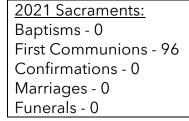
Adoration / Other Regular Service:



Major Parish Ministries: Not Reported

Registered	School: St. Catherine,	May. 2023 Weekend Mass	Per-Mass
<u>Households:</u>	<u>Seattle</u>	Counts:	Capacity:
561	Enrollment:	254	416
	265		

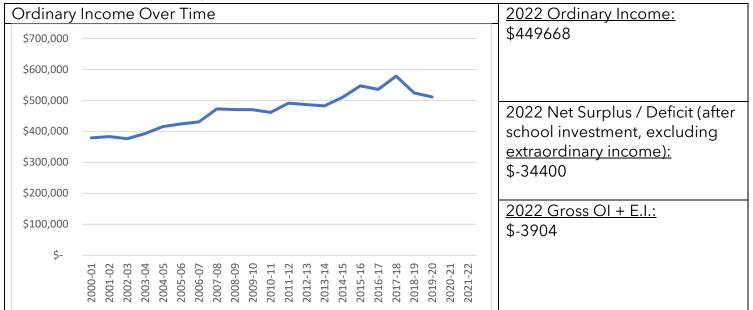




Longest Drive Distance Between Family Parishes:

6.7 miles

PID: 19 | Family: 13 – St. Mark (Shoreline), St. Matthew (Seattle), St. Catherine (Seattle)



Council / Commission Information:

Pastoral Council Chair	
Finance Council Chair	
School Commission Chair	

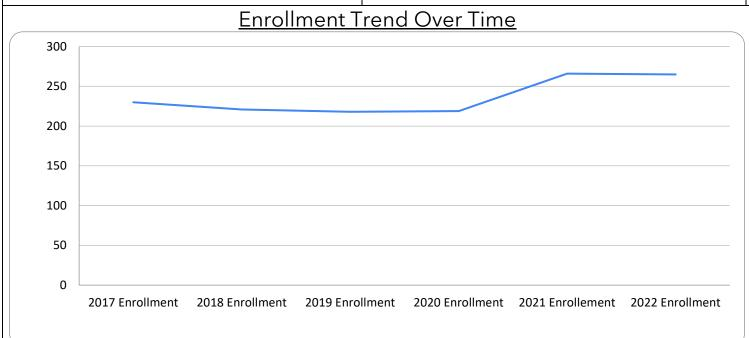
Building List:	Family Area Demographic Information:
Church	2022 Population: 21988
	2027 Est. Population: 22860
	Expected 5 Year Change: 4.0%
	2022 Population % Hispanic: 4.8%
	2027 Est. Population % Hispanic: 5.4%
	2022 Population % Asian: 11.8%
	2027 Est. Population% Asian: 10.3%
	Estimated Population % Catholic:15.8 %

St. Catherine School, Seattle http://www.stcatherineschool.net/8524 8th Ave NE, Seattle, WA 98115



<u>Serving Students from Zip Codes: 98020 ,98026 ,98028 ,98036 ,98043 ,98087 ,98102 ,98103 ,98105 ,98112 ,98115 ,98117 ,98119 ,98125 ,98133 ,98144 ,98155 ,98199</u>

2022 Enrollment:	Student Body % (Catholic:	Student Body % Hispanic:
265	51%		9%
Historical Enrollment		FY 2021-202	22 Financials
2021: 266			nancial Aid/Scholarships
2020: 219		\$2202277	
2019: 218		Parish Support R	<u>Received</u>
		\$3600	
2018: 221		All Other Revenu	<u>ues</u>
2017: 230		\$3555	
		Net Income	
		\$247949	



St. Matthew, Seattle

1240 NE 127th St. Seattle, WA 98125-0177 http://www.stmatthewseattle.org/ Established_1954

<u>Weekend Masses:</u> Mass Saturday Vigil - 5 p.m. Sunday - 8 a.m., 10 a.m. Weekdays - 8:45 a.m. M, W, Th, F Saturday - 8:45 a.m. Holy Days - 9 a.m., 7 p.m. <u>Confession:</u> Reconciliation Saturday - 4-4:30 p.m. <u>Adoration / Other Regular Service:</u> #N/A



Major Parish Ministries: Altar Guild, Bible Study, Choir/Music Ministry, Knights of Columbus, Legion of Mary, RCIA, Rosary Prayer Group, St. Vincent de Paul, Youth Ministry, Other, Honduras Ministry

Registered School: St. Matthew, May. 2023 Weekend Mass Per-Mass Capacity: Households: Seattle Counts: 400 Enrollment: 494 544 128 Sacraments Over Time: Mass Attendance / Registered Households Over Time: 50 1600 45 1400 40 1200 35 30 1000 25 20 800 15 600 10 400 5 0 200 2011-12 2006-07 2007-08 2008-09 2009-10 2010-11 2012-13 2013-14 2015-16 2016-17 —Confirmations Infant Baptisms 1st Communions —— Mass Count ----Registered HH Funerals Adult Converts -Marriages



Baptisms - 18

First Communions - 12

Confirmations - 20

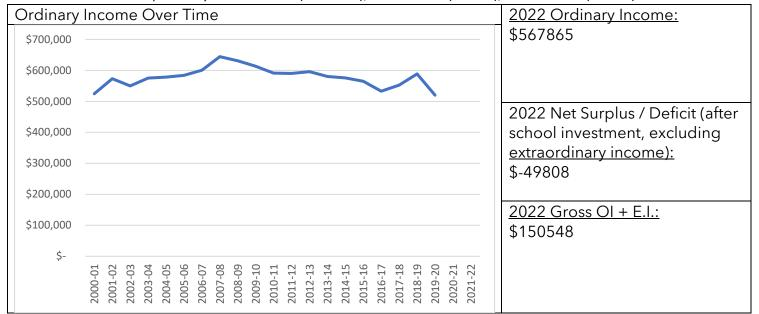
Marriages - 4

Funerals - 15

<u>Longest Drive Distance Between Family</u> Parishes:

6.7 miles

PID: 28 | Family: 13 – St. Mark (Shoreline), St. Matthew (Seattle), St. Catherine (Seattle)



Council / Commission Information:

Pastoral Council Chair	Michael Daly
Finance Council Chair	George Yocum
School Commission Chair	#N/A

Building List:

Church, Parish Office, School, Portable Classroom #1, Dwelling #1, Portable Classroom #2, Dwelling Garage, Multi, Jr. High Complex, Multiple Dwelling (Lisieux House/Former Convent)

Family Area Demographic Information:

2022 Population: 32204 2027 Est. Population: 33074 Expected 5 Year Change: 2.7 % 2022 Population % Hispanic: 8.3% 2027 Est. Population % Hispanic: 8.7% 2022 Population % Asian: 16.2% 2027 Est. Population% Asian: 15.9%

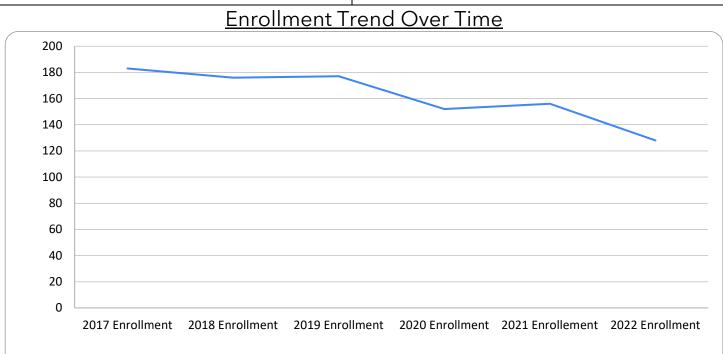
Estimated Population % Catholic:16.2 %

St. Matthew School, Seattle http://www.stmattschool.org/1230 NE 127th St, Seattle, WA 98125



<u>Serving Students from Zip Codes: 98026,98028,98031,98036,98043,98103,98105,98108</u>,98115,98117,98125,98133,98155,98177,98204,98270,98275

2022 Enrollment:	Student Body % (Catholic:	Student Body % Hispanic:
128	58%		8%
Historical Enrollment		FY 2021-202	22 Financials
2021: 156			nancial Aid/Scholarships
2020: 152		<u>\$1020822</u>	
2019: 177		Parish Support R	Received
		\$120000 All Other Revenu	100
2018: 176		\$250689	<u>162</u>
2017: 183		Net Income	
		\$253815	



St. Mark, Shoreline

18033 15th Place NE Shoreline, WA 98155-3813 http://www.saintmarkshoreline.org/ Established_1954

Weekend Masses: Mass Saturday Vigil: 5:00 p.m. Sunday: 8:30 a.m., 10:30 a.m. Mon, Wed, Thu, Fri & Sat: 9:30 a.m. Holy Days: 9:30 a.m. & 6:30 p.m. Confession: Reconciliation Wed: 5:00 - 6:00 p.m. Sat: 3:00 - 4:30 p.m. or by appointment Adoration / Other Regular Service: #N/A

Infant Baptisms —— 1st Communions —

Adult Converts — Marriages



201, 202, 201, 201, 202, 201, 2013, 2012, 201, 2012, 2012, 2013

Mass Count Registered HH

Major Parish Ministries: Bible Study, Choir/Music Ministry, Knights of Columbus, Men's Group, RCIA, Rosary Prayer Group, Scouts, St. Vincent de Paul, Women's Group, Young Adult Ministry, Homebound Ministry, Friends of Saint Francis Group, Funeral Reception Committee, Intercessory Prayer Team, Mothers' Group

Registered Households: 751School: St. M Catholic Class School		Per-Mass Capacity: 668	
Enrollment: 96			
Sacraments Over Time:	Mass Attendan Over Time:	Mass Attendance / Registered Households Over Time:	
2000-00 200	1800 1600 1400 1200 1000 800 600 400 200 200		

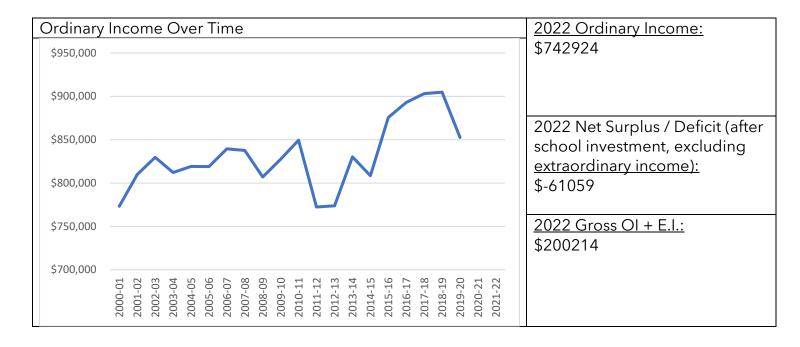
—Confirmations

Funerals

PID: 26 | Family: 13 – St. Mark (Shoreline), St. Matthew (Seattle), St. Catherine (Seattle)

2022 Sacraments:
Baptisms - 10
First Communions - 14
Confirmations - 17
Marriages - 0
Funerals - 14

Longest Drive Distance Between Family Parishes:
6.7 miles



Council / Commission Information:

Pastoral Council Chair	Sean Malone
Finance Council Chair	Marcia Yanuss
School Commission Chair	#N/A

Building List:	Family Area Demographic Information:	
Church	2022 Population: 36119	
	2027 Est. Population: 36163	
	Expected 5 Year Change: 0.1%	
	2022 Population % Hispanic: 6.9%	
	2027 Est. Population % Hispanic: 6.9%	
	2022 Population % Asian: 12.8%	
	2027 Est. Population% Asian: 13.4%	
	Estimated Population % Catholic:16.5 %	

St. Mark School, Shoreline http://www.stmss.org/
18033 15th PI NE, Shoreline, WA 98155



Serving Students from Zip Codes: 78745 ,98012 ,98020 ,98021 ,98026 ,98026 ,98026 ,98028 ,98036 ,98037 ,98043 ,98087 ,98087 ,98133 ,98155 ,98155 ,98155 ,98155 ,98155 ,98156 ,98177 ,98204 ,98208 ,98275

2022 Enrollment:	Student Body % Catholic:		Student Body % Hispanic:	
115	75%		0%	
Historical Enrollment FY 2021		FY 2021-202	21-2022 Financials	
2021: 105		Tuition/Fee's/Fir	nancial Aid/Scholarships	
2020: 92		<u>\$580041</u>		
		Parish Support Received		
2019: 134		\$44551		
2018: 120		All Other Revenues		
2017: 143		\$257266		
		Net Income		
		\$-		

